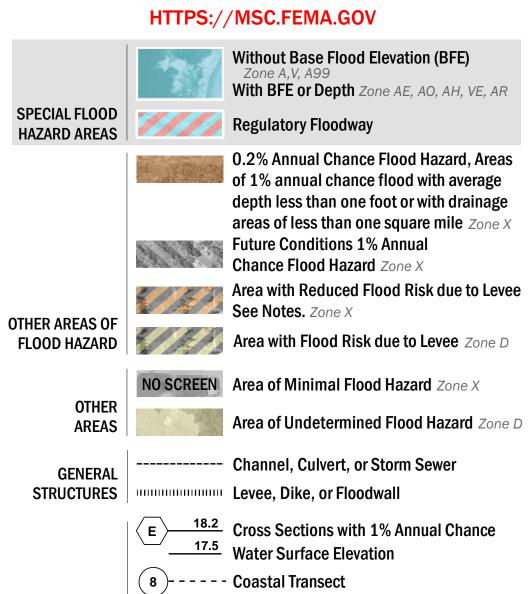


SEE FIS REPORT FOR DETAILED LEGEND AND INDEX MAP FOR FIRM PANEL LAYOUT THE INFORMATION DEPICTED ON THIS MAP AND SUPPORTING **DOCUMENTATION ARE ALSO AVAILABLE IN DIGITAL FORMAT AT**



—--- Coastal Transect Baseline

Hydrographic Feature

Jurisdiction Boundary

Base Flood Elevation Line (BFE)

Limit of Study

-------- Profile Baseline

OTHER

FEATURES


For information and questions about this Flood Insurance Rate Map (FIRM), available products associated with this FIRM, including historic versions, the current map date for each FIRM panel, how to order products, or the National Flood Insurance Program (NFIP) in general, please call the FEMA Map Information eXchange at 1-877-FEMA-MAP (1-877-336-2627) or visit the FEMA Flood Map Service Center website at https://msc.fema.gov. Available products may include previously issued Letters of Map Change, a Flood Insurance Study Report, and/or digital versions of this map. Many of these products can be ordered or obtained directly from the website.

Communities annexing land on adjacent FIRM panels must obtain a current copy of the adjacent panel as well as the current FIRM Index. These may be ordered directly from the Flood Map Service Center at the number listed

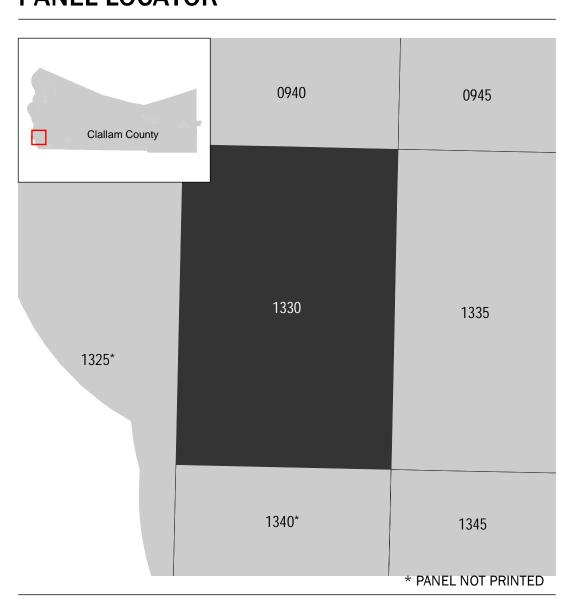
For community and countywide map dates refer to the Flood Insurance Study Report for this jurisdiction. To determine if flood insurance is available in this community, contact your Insurance agent or call the National

Flood Insurance Program at 1-800-638-6620.

Base map information shown on the FIRM was derived from multiple sources including imagery provided by 2017 U.S. Department of Agriculture, Aerial Photography Field Office at 1-meter resolution.



PANEL LOCATOR



National Flood Insurance Program FEMA SZONE X

NATIONAL FLOOD INSURANCE PROGRAM

CLALLAM COUNTY, WASHINGTON And Incorporated Areas PANEL 1330 of 1850

FLOOD INSURANCE RATE MAP

Panel Contains:

COMMUNITY

CLALLAM COUNTY

NUMBER 530021

PRELIMINARY 10/31/2019

> **VERSION NUMBER** 2.3.2.2 **MAP NUMBER** 53009C1330F **EFFECTIVE DATE**

PANEL SUFFIX

1330